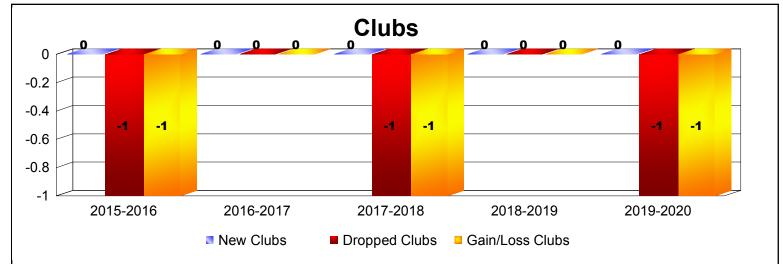
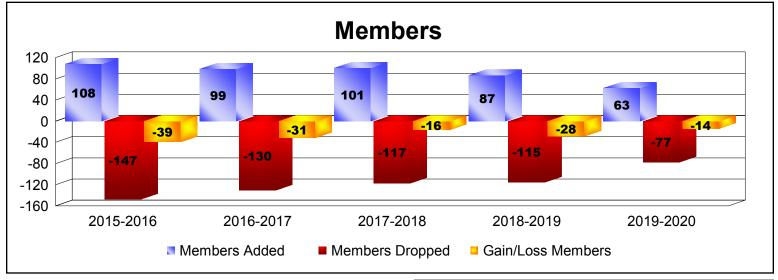
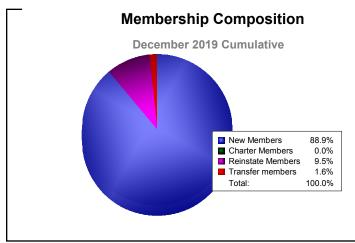
District 6 W

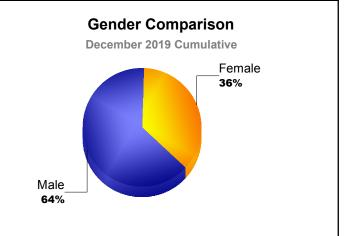
As of December 2019 Cumulative

Year	New Clubs	Dropped Clubs	Gain/ Loss Clubs	New Members	Charter Members	Reinstate Members	Transfer Members	Total Member Added	Total Members Dropped	Gain/ Loss Members
2015-2016	0	-1	-1	85	0	5	18	108	-147	-39
2016-2017	0	0	0	92	0	6	1	99	-130	-31
2017-2018	0	-1	-1	87	0	6	8	101	-117	-16
2018-2019	0	0	0	72	0	10	5	87	-115	-28
2019-2020	0	-1	-1	56	0	6	1	63	-77	-14
Average	0	-1	-1	78	0	7	7	92	-117	-26









MBR0065

4:35:20AM